







WORKSWELL WIC INDUSTRIAL IP67 THERMAL CAMERA SENSOR

Release date: 3rd of March 2021

Revision Number: 210303





WIC Industrial IP67 thermal camera sensor

Introduction


Workswell WIC Industrial is designed and manufactured for easy and user-friendly plug&play integration for all process control and quality control applications. All Workswell Infrared Cameras use the newest Long Wave Infrared Detector Technology. Customers can choose from two types of detector resolution: 640 x 512 and 336 x 256 pixel format, from several different lenses and **temperature range up to 1 500 °C.**

WIC Industrial is powered via PoE and Ethernet cable. Internal electronics is protected by high IP67 rating enclosure and can be installed in harsh conditions from -50 °C to +200 °C. WIC Industrial is fully compatible with Gigabit Ethernet protocol and therefore it can be easily integrated via SDK.

Except included SDK for Windows and Linux x86, WIC Industrial can be directly connected to Workswell CorePlayer desktop software that automatically detects a camera, configures an address and ensures a camera connection. All WIC use 14 RAW data format or calculated calibrated temperature values. Image can be shown in different colour pallets with interactive side bar and measurement tools. Users can manage camera parameters such as Gain, NUC, Factory Reset, etc. There is also tutorial application, Linux and Windows dll libraries and C# application code available.

Key Features

- Fully radiometric and calibrated sensor
- Harsh conditions -50 °C to 200 °C (-58 °F to 392 °F)
- Linux x86 and Windows SDK in the package
- Desktop software CorePlayer
- Different lenses available
- Temperature range up to 1 500 °C (2 732 °F)
- Up to 60 Hz frame rate
- 30mK sensitivity in standard
- 1Gb/s Ethernet interface
- Sensor resolution 640 px and 336 px
- IP66/IP67 protection rating
- Thermolospector and Hoof Inspector compatible
- Additional accessories available
 - Automatic cooling and heating
 - Pneumatic shutters and wind curtains
 - Mounting brackets and adapter plates











WIC Industrial specification

Thermal and optical data				
Resolution	640 x 512 pixels or 336 x 256 pixels			
Framerate	60Hz, 30 Hz or <9 Hz available			
Temperature ranges	-25 °C to +150 °C (-13 °F to 302 °F) -40 °C °C to +550 °C (-40 °F to 1 022 °F) optional temperature range +50 – 1 000 °C (122 °F to 1 832 °F) optional temperature range +400 – 1 500 °C (752 °F to 2 732 °F)			
Accuracy	± 2 % or ± 2 °C (± 3.6 °F) (in temperature range -10 °C to +150 °C (-13 °F to 302 °F) and 0 °C to +550°C (-40 °F to 1 022 °F))			
Temperature sensitivity	≤0.03°C (30mK) @ 30°C			
Spectral Range	7.5 – 13.5 μm			
Dynamic range	14bit radiometric temperature data, 14bit RAW data			
Calibration	Radiometric and calibrated			
Detector Type	Uncooled VOx microbolometer			
Available Lenses	6.8mm, 9mm, 13mm, 19mm (more information in FOV calculator)			
Focus	Manual continuous (Min. focus distance depends on lens)			
Communication and Power Supply Interface				
Ethernet version	Gigabit Ethernet, RJ-45 connector			
Input Supply Voltage	Power over Ethernet 48V type			
Power Dissipation	< 1.3 W (max. 3 W during NUC calibration time)			
Mechanical data				
Dimensions	96 x 96 x 226 mm (3.78 x 3.78 x 8.89 in)			
Weight	1.9 kg (4.2 lb)			
Mounting	Different mounting kits available			
Accessories	Air nozzle, wind curtain, shutter, cooling / heating plate, sunroof and more			
IP rating protection	IP66/IP67			
Operating Environment				
Operating temperature	-50 °C to 200 °C (-58 °F to 392 °F) with cooling / heating accessories			
Standard operating temperatures	-15 °C to 50 °C (5 °F to 122 °F)			
Storage temperature	-30 °C to +60 °C (-22 °F to 140 °F)			
Content of delivery	WIC Industrial with lens, Linux x86 and Windows SDK, desktop software, PoE adapter, My.Workswell download card, calibration certificate, transport box			





WIC Industrial specification

Thermal Camera Settings	Thermal Camera Settings				
Source of image	As a source of image can be used full image (full sensor size) or only a part of the image specified by a rectangle ROI tool				
Framerate	According to the camera you can change frame-rate from 1Hz to 60Hz				
Calibration	Using Calibration button you can activate NUC (non-uniformity compensation) to reach the best image quality and camera signal stabilization				
Play/Pause	Using Play/Pause icon you can start and pause real time image streaming				
Start recording/Snapshot	During radiometric thermal video acquisition (using Start capture button) you can save snapshots (Radiometric JPG) at the same time				
AVI Record	User can save live video streaming directly as AVI format . It is possible to change framerate and bitrate and display into the video Palette bar , Bottom bar and ROI				
Thermal Image Settings					
Palette	User can choose from 14 palettes – BlackRed, BlueRed, BWRGB, Fire, FLIR Iron, Gradient, Gray, Iron1, Natural, Rainbow, Sepia, Steps, Temperature, WBRGB				
Interpolation	To obtain a smooth image without pixelization, user can interpolate the image				
Units	Temperature can be displayed and calculated in °C or °F				
Acquisition Parameters	Emissivity (continuously in range 0.01 – 1.0 with step 0,01) and Reflected temperature				
Advanced Parameters	In CorePlayer can be set/changed other parameters as Atmospheric temperature, Humidity, Distance and Transmission of external optics				
Temperature Range	Interactive temperature range can be used in manual or automatic mode. Using it you can change the color distribution of temperatures to e.g. highlight details.				
Isothermal Mode	User can set Isothermal mode of the image. CorePlayer offers four types of isotherms: Below, Above, Between and Below and Above .				
Report generation					
Report Contents	There are automatically shown thermal images and time graphs and parameters of the image: emissivity, reflected temperature, atmospheric temperature, humidity, distance and transmission of external optics				
Additional Information	User can insert into a report: protocol name, date and time of measurement, company logo, user/company name and additional information about measured area				







WIC Industrial specification

Measurement features				
ROI analysis	User can insert into the image variety of measurement tools/ROI: Point, Line, Polyline and Rectangle . User can insert more ROIs into one image, change its color, replace it or delete ROIs that a user can see in the top-right subwindow			
Zoom	User can zoom real-time streamed data, the acquired image or sequence – continuously, each mouse scroll zooms 0,5x			
Measured Values	In each ROI can be measured and visualized Min, Max, and Average temperature. User can save temperature values from the ROI as CSV file			
Graphs				
Thermal Scanner	Temperature values for Line ROI could be visualized in Thermal Scanner . User can select number of lines and temperature range (manual or automatic)			
Thermal Profile	All measured data can be displayed in real time Thermal Profile (for Line ROI). User can adjust range of graph axis and see the measurement Target Cross for fast and easy visualization of measured graph values			
Time Graph	Temperature values from all ROI tools (for real time visualization or captured sequence measurement) can be showed into the Time Graph . User can adjust range of graph axis and see the measurement Target Cross for fast and easy visualization of graph values. For saved sequence can be set upper and lower limit for the temperatures in each ROI and x-axis in relative or real time			
Radiometric Sequence				
Playback	Radiometric video can be played Backwards , Forwards , show Next frame or Previous frame or play the sequence continuously in the loop			
Processing	User can cut the video and save it into new file as radiometric sequence.			
Additional functions				
Export	User can export images into different file formats - save *.seq file as Radiometric JPEG, PNG or CSV file. Radiometric sequence can be exported to AVI file			
Presentation Mode	For presentation purposes the live stream or acquired image can be displayed in full screen mode with image related controls.			
User Interface	Intuitive and well-arranged user interface . User can change layout of sub-windows or restore layout to defaults			
Image Information	The information about saved image in sub-window: filename, camera type, captured date, resolution, emissivity and reflected temperature			
Camera Information	CorePlayer shows information about connected camera: IP and MAC address, Camera manufacturer, Camera model, Name, Serial number and Resolution			
GPS Support	CorePlayer supports integration of GPS data from standard GPS receiver and display the position in Google Maps			





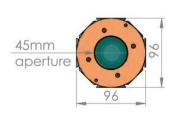


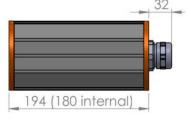
WIC Industrial lenses


Resolution 640 x 512 pixels	Field of view	Spatial resolution IFOV	Min focus distance
Focal length 9 mm	FOV 69° x 56°	1.889 mrad from 1 meter	7 cm
Focal length 13 mm	FOV 45° x 37°	1.308 mrad from 1 meter	15 cm
Focal length 19 mm	FOV 32° x 26°	0.895 mrad from 1 meter	20 cm
Resolution 336 x 256 pixels	Field of view	Spatial resolution	Min focus distance
Focal length 6.8 mm	FOV 45.6° x 35.5°	2.5 mrad from 1 meter	5 cm
Focal length 9 mm	FOV 35° x 27°	1.889 mrad from 1 meter	7 cm
Focal length 13 mm	FOV 25° x 19°	1.308 mrad from 1 meter	15 cm
Focal length 19 mm	FOV 17° x 13°	0.895 mrad from 1 meter	20 cm



WIC Industrial drawings









Example of WIC Industrial accessories

Air nozzle



Wind curtain



Shutter





Contact information

WORKSWELL IN THE WORLD







Find our partners worldwide

www.workswell.eu/where-to-buy

SALES DEPARTMENT

Website: www.workswell.eu E-mail: sales@workswell.eu Mobile: +420 737 547 622

COMPANY CONTACT

Website: www.workswell.eu E-mail: info@workswell.eu Mobile: +420 725 877 063

OFFICE LOCATIONS

Europe - Prague United States of America Global partner network



















